



## **Luverne Chain Lantern**



Stock Code: KL/LUVERNE8/M Chain Lantern

## **Product Description**

The Luverne collection features a Rubbed Bronze finish that embellishes the nuanced bead patterns, medallions and scrollwork of these attractive outdoor lights. The tight pattern on the clear ribbed glass offers just the right light.

## **Product Attributes**

Weight: 3.2 kg

• Fitting Height: 440mm

• Chain or Extension rods: Supplied with 1200mm of chain.

Width/Diameter: 229mm

Min Drop: 552mm Max Drop: 1680mm

Ceiling Pan Height: 70mm

Ceiling Pan Width/Dia: 152mm

Finish: Rubbed Bronze

Build Materials: Metal, Ribbed Etched Glass

Max Wattage: 1 x 150W E27 Voltage: 220-240v 50hz

Number of lamps: One

Bulb Included: No

IP Rating: IP23 Class I/II: Class I

Product Type: Chain Lantern

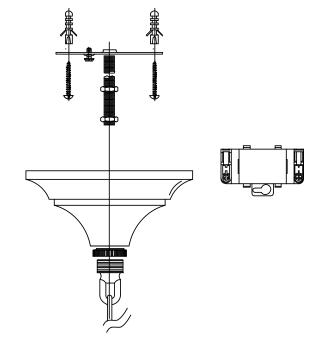
Box Dimensions: 47x32x30cm Barcode: EAN 5024005236214

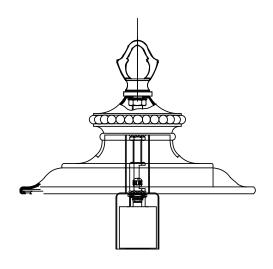
Anti-corrosion guarantee: 3 years

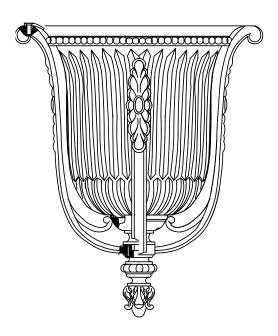
Family: Luverne













IP23 220v - 240v Class I 🖶

